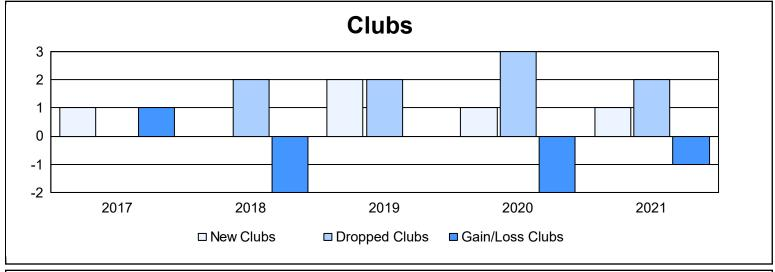
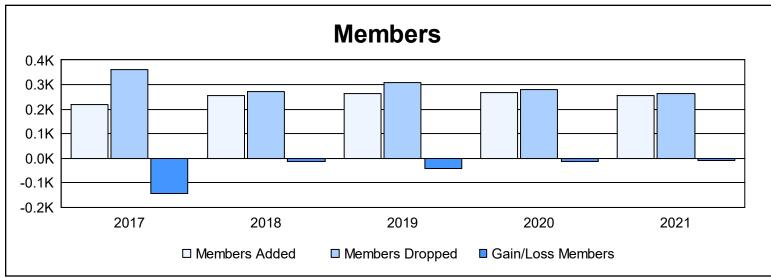
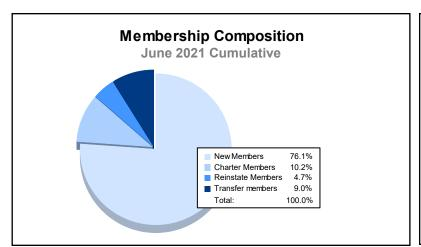
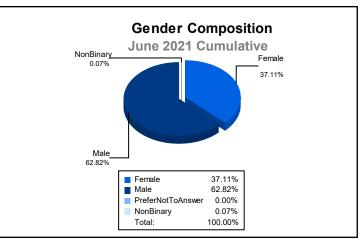
District 201N5 As of June 2021 Cumulative

| Year | New Clubs | Dropped Clubs | Gain/ Loss Clubs | New Members | Charter Members | Reinstate Members | Transfer Members | Total Member Added | Total Members Dropped | Gain/ Loss Members |
|-----------|--------------|------------------|------------------------|----------------|--------------------|----------------------|---------------------|--------------------------|-----------------------------|--------------------------|
| 2016-2017 | 1 | 0 | 1 | 164 | 29 | 18 | 8 | 219 | 361 | -142 |
| 2017-2018 | 0 | 2 | -2 | 224 | 0 | 11 | 22 | 257 | 272 | -15 |
| 2018-2019 | 2 | 2 | 0 | 182 | 52 | 7 | 24 | 265 | 307 | -42 |
| 2019-2020 | 1 | 3 | -2 | 206 | 25 | 13 | 23 | 267 | 280 | -13 |
| 2020-2021 | 1 | 2 | -1 | 194 | 26 | 12 | 23 | 255 | 263 | -8 |
| Average | 1 | 2 | -1 | 194 | 26 | 12 | 20 | 253 | 297 | -44 |









MBR0065 Page 2 of 2 6/7/2022 2:06:45PM